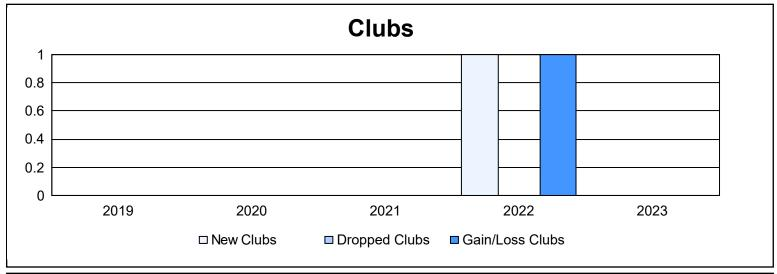
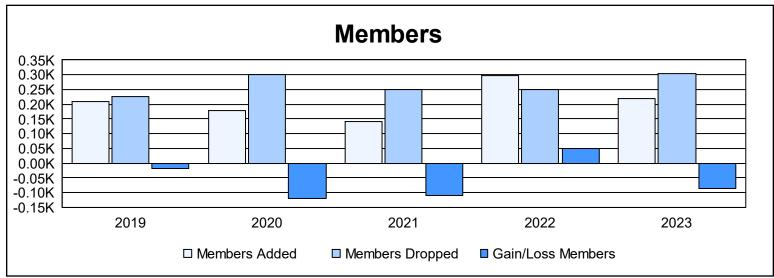
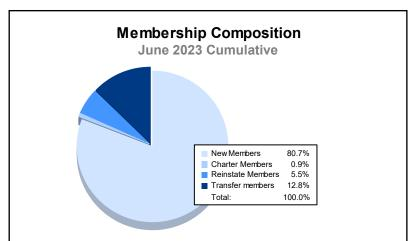
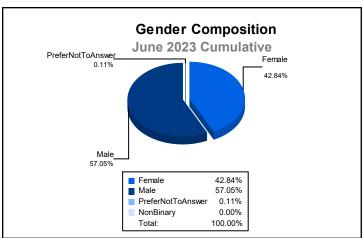
District 19 O As of June 2023 Cumulative

Year	New Clubs	Dropped Clubs	Gain/ Loss Clubs	New Members	Charter Members	Reinstate Members	Transfer Members	Total Member Added	Total Members Dropped	Gain/ Loss Members
2018-2019	0	0	0	161	8	17	22	208	227	-19
2019-2020	0	0	0	138	1	14	27	180	299	-119
2020-2021	0	0	0	108	2	23	8	141	250	-109
2021-2022	1	0	1	235	31	13	18	297	249	48
2022-2023	0	0	0	176	2	12	28	218	303	-85
Average	0	0	0	164	9	16	21	209	266	-57









MBR0065 Page 2 of 2 5/10/2024 0:29:34PM